

Ty-Duct [™]

T&B Catalog Number: TY4X4SPW6 UPC Number: 78621096973

Description: Wiring Duct Solid Wall 4"x4" Rigid PVC

White

Status: Active

General	
	Solid Wall
Style	
Nominal Width (inches)	4
Nominal Height (inches)	4
Material	Rigid PVC
Color	White
Adhesive-Backed	No
Mounting Holes	Yes
Dimension Information	
Width (inches)	4.25
Height (inches)	4.46
A (inches)	4.25
B (inches)	4.46
C (inches)	4.25
D (inches)	4.39
E (inches)	0.39
F (inches)	4.00
Accessories & Components	
Cover	TY4CPW6
Packaging	
T&B Order Multiple	30
T&B Inner Pack	6
Package in Units	30
T&B Sold in UOM	Feet
T&B Weight Per UOM	93.33 lbs. per 100
Application Support	
Product Selector	TD_selector_duct_white
T&B Sales Drawings	wsd-000179
Technical Information	Available on Website
Specifications	Available on Website
Overview	Available on Website
Wire Fill Calculator	Available on Website
Notes	
Options	Catalog Number must be completed by adding suf- fix G for Gray, W for White, B for Black, I for Intrin-
	sic Blue. To order Adhesive-Backed duct, add suffix
	A. To order duct without mounting holes, add suffix
	NM to catalog number. Contact Customer Service
	for pricing and availability.
	Standard lengths are 6 feet.
Certifications	Standard longing are o reet.
RoHS Compliance	Yes
Not to Compilation	



U.S. Electrical On-line Catalog

Webcat CE_recognized

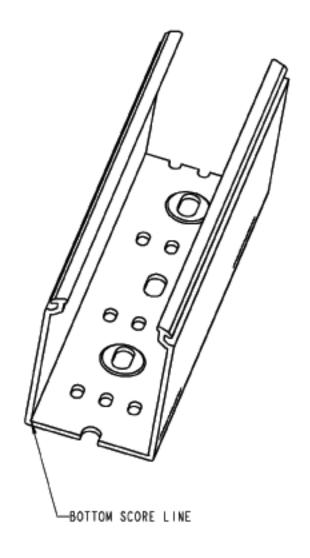
Υ

Certifications









NOTES:

I. MATERIAL: RIGID PVC

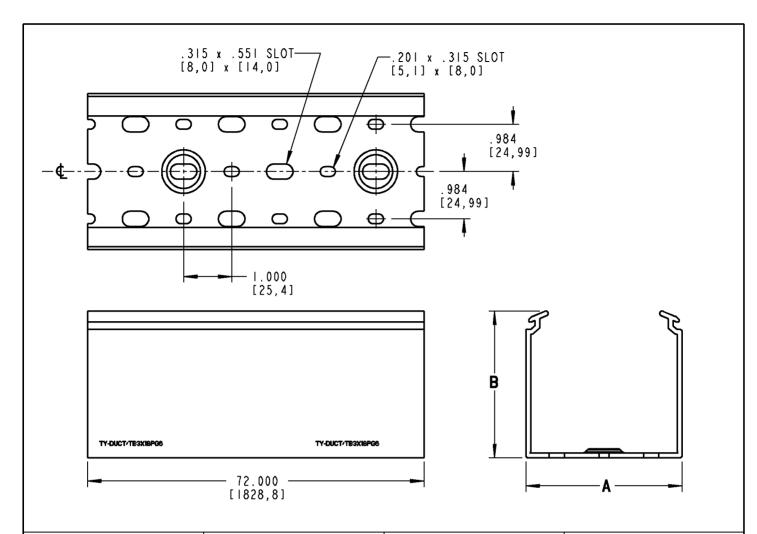
2. TEMPERATURE RATING: -40°F [-40°C] TO 122°F [50°C]

3. FLAMMABILITY RATING: UL94V-0

4. NORTH AMERICAN AND DIN STYLE MOUNTING HOLES

5. FLUSH MOUNT COVER DESIGN. COVER MOUNTS FLUSH WITH SIDE WALLS

L	GENERAL NOTES				
Г	. ALL DIMENSIONS ARE FOR REFERENCE ONLY.				homas&Betts
1	. DIMENSIONS IN BRACKETS []				
⊢	ARE IN METRIC UNITS.	DESCRIPTION: SOLID	WALL	WIRING	DUCT
L	REVISIONS	SOLIL	WALL	WINING	DOCI
L	SEE ERN 2006994				
Г	FOR APPROVAL SIGNATURES	ORIGINAL PROJECT NO / (ERN NO 1	SHEET NO:	REV. NO:	DRAWING NO:
	& RELEASE DATE. PROJECT NO: FD55400	FD55400 / (2005724)	1 OF 6	2	WSD-000179



CATALOG NO.	A (WIDTH)	B (HEIGHT)	COVER CATALOG NO.		
TY3XISP*6		1.055 [26,8]			
TY3X2SP*6		2.081 [52,86]			
TY3X3SP*6	3.285 [82,55]	3.056 [77,62]	TY3CP*6		
TY3X4SP*6		4.387 [111,43]			
TY3X5SP*6		5.061 [128,55]			
TY4XI5SP*6		1.567 [39,8]			
TY4X2SP*6		2.081 [52,86]			
TY4X3SP*6	4.250 [107,95]	3.056 [77,62]	TY4CP*6		
TY4X4SP*6		4.387 [111,43]			
TY4X5SP*6	5.061 [128,55]				
TY6X4SP*6	6.250 [158,75]	4.387 [111,43]	TY6CP*6		

* = COLOR CODE

B = BLACK G = GRAY I = INTRINSIC BLUE W = WHITE

Thomas@Betts					
DESCRIPTION:	SOLID	WALL	WIRING	DUCT	
		SHEET NO: 5 OF 6	REV. NO:	DRAWING NO: WSD-000179	

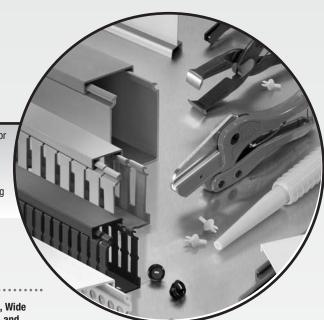
Ty-Duct™ and Accessories

Overview

Ty-Duct™ — The versatile configurations you need for routing and concealing wiring!

Thomas & Betts' innovative new Ty-Duct™ products offer a total solution for routing and concealing wiring in control panels. Many different sizes are available to accommodate anything from the smallest wallmount panel to the larger integrated systems!

Here are some of the impressive features incorporated into all of our wiring duct solutions.



Ty-Duct Features



- Available in Solid, Wide Slot, Narrow Slot, and Round Hole versions to meet your capacity and flexibility needs
- Widths from .75" to 6" and depths from 1" to 5"
- Optional adhesive back for quick, hassle-free installation
- Complete selection of accessories and tools for installation
- Lead-free construction
- Lightweight Halogen-free unit available for Wide Slot Wiring Duct

Ty-Duct Certifications

- UL Recognized Continuous-Use Temperature — 122° F (50° C)
- . UL 94 Flammability Rating of V-0
- Conforms with NFPA 79-2002 Section 14.3.1 Requirement for Flame Retardant Material
- CE compliant for European shipping
- CSA Certified
- RoHS Compliant

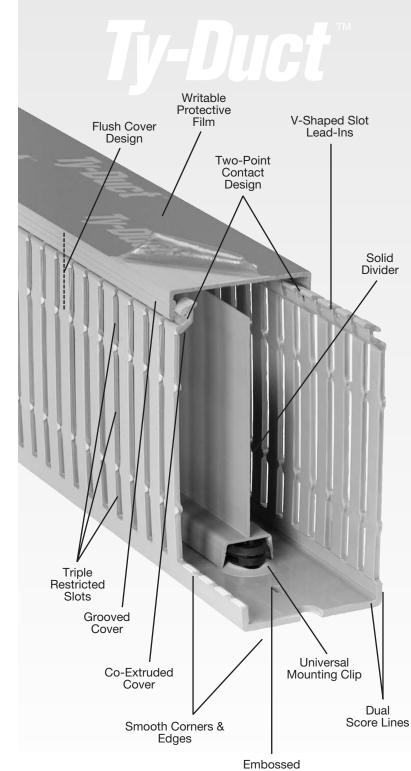






Ty-Duct™ and Accessories

Overview

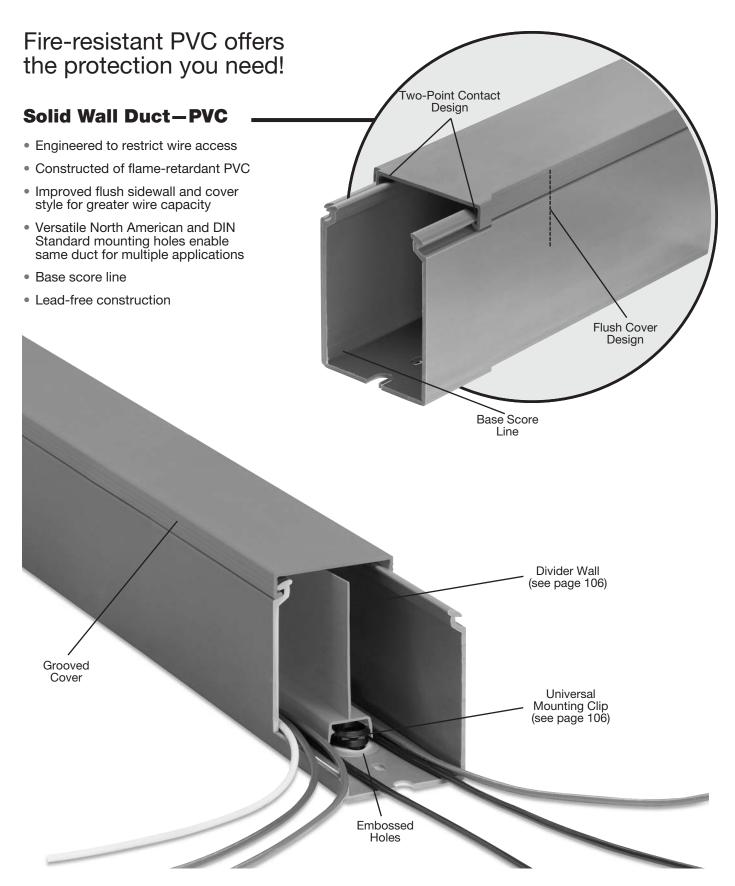


Holes

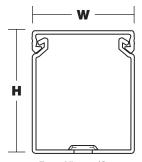
Ty-Duct™ Advantages

- Two-point contact design enables the cover to be easily installed in the right place with less force
- **Co-extruded cover** ensures the cover will stay in place and will not slip once installed
- Smooth corners and edges will not damage or disfigure wires
- Flush cover design enables greater capacity and sits flush with duct side wall
- Triple restricted slots speed installation while enabling better wire retaining in duct
- Dual score lines Upper score line allows fingers to be broken out without tools and the lower score line allows side wall sections to be removed easily
- V-shaped slot lead-in funnels wires into slot for easier wire insertion
- Staggered mounting hole pattern (larger widths)
- **Universal Mounting Clip** secures into the base to perform several tasks:
 - Enables divider to be snapped into base
 - Slots in the Universal Mounting Clip allow cable ties to pass through to hold wire bundles in place
 - 2 slot sizes on Universal Mounting Clip accommodate traditional nylon cable ties or hook and loop fasteners
- Slotted and Solid Divider accommodates various wiring applications
- Grooved cover provides better grip for removal and placement of cover onto base
- Writable protective film on covers protects from work site scratches and scuffs and enables temporary marking or labeling
- Embossed holes enable Universal Mounting Clips to be installed, even after the duct has been riveted to the panel
- PVC construction is excellent for flame retardancy
- North American and DIN standard mounting holes

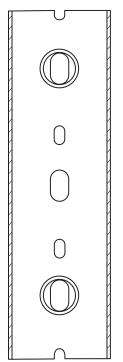
Ty-Duct Solid Wall Duct




Ty-Duct Model Solid Wall Duct






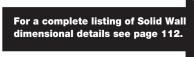




Bottom View



Side View





CAT. NO.	DESCRIPTION SIZE (W x H)		A/ [1]	COVER	DUCT CTD	COVER STD.	LENCTH
CAT. NO.	DESCRIPTION	IN.	MM	CAT. NO.	CTN. QTY	CTN. QTY	(FT.)
TY75X1SP[_]6 TY75X15SP[_]6 TY75X2SP[_]6	.75 x 1 Solid Wall Duct .75 x 1.5 Solid Wall Duct .75 x 2 Solid Wall Duct	0.94 x 1.14 0.94 x 1.60 0.94 x 2.10	23.9 x 29.0 23.9 x 40.6 23.9 x 53.3	TY75CP[_]6	120 120 120	120	6
TY1X1SP[_]6 TY1X15SP[_]6 TY1X2SP[_]6 TY1X3SP[_]6 TY1X4SP[_]6	1 x 1 Solid Wall Duct 1 x 1.5 Solid Wall Duct 1 x 2 Solid Wall Duct 1 x 3 Solid Wall Duct 1 x 4 Solid Wall Duct	1.25 x 1.14 1.25 x 1.60 1.25 x 2.10 1.25 x 3.05 1.25 x 4.37	31.8 x 29.0 31.8 x 40.6 31.8 x 53.3 31.8 x 77.5 31.8 x 111.0	TY1CP[_]6	120 120 120 120 60	120	6
TY15X1SP[_]6 TY15X15SP[_]6 TY15X2SP[_]6 TY15X3SP[_]6 TY15X4SP[_]6	1.5 x 1 Solid Wall Duct 1.5 x 1.5 Solid Wall Duct 1.5 x 2 Solid Wall Duct 1.5 x 3 Solid Wall Duct 1.5 x 4 Solid Wall Duct	1.75 x 1.14 1.75 x 1.60 1.75 x 2.10 1.75 x 3.05 1.75 x 4.37	44.5 x 29.0 44.5 x 40.6 44.5 x 53.3 44.5 x 77.5 44.5 x 111.0	TY15CP[_]6	120 120 120 120 60	120	6
TY2X1SP[_]6 TY2X15SP[_]6 TY2X2SP[_]6 TY2X3SP[_]6 TY2X4SP[_]6 TY2X5SP[_]6	2 x 1 Solid Wall Duct 2 x 1.5 Solid Wall Duct 2 x 2 Solid Wall Duct 2 x 3 Solid Wall Duct 2 x 4 Solid Wall Duct 2 x 5 Solid Wall Duct	2.25 x 1.24 2.25 x 1.70 2.25 x 2.19 2.25 x 3.14 2.25 x 4.46 2.25 x 5.15	57.2 x 31.5 57.2 x 43.2 57.2 x 55.6 57.2 x 79.8 57.2 x 113.3 57.2 x 130.8	TY2CP[_]6	120 120 120 60 60	120	6
TY25X2SP[_]6 TY25X3SP[_]6 TY25X4SP[_]6	2.5 x 2 Solid Wall Duct 2.5 x 3 Solid Wall Duct 2.5 x 4 Solid Wall Duct	2.75 x 2.19 2.75 x 3.14 2.75 x 4.46	69.9 x 55.6 69.9 x 79.8 69.9 x 113.3	TY25CP[_]6	120 60 60	120	6
TY3X1SP[_]6 TY3X2SP[_]6 TY3X3SP[_]6 TY3X4SP[_]6 TY3X5SP[_]6	3 x 1 Solid Wall Duct 3 x 2 Solid Wall Duct 3 x 3 Solid Wall Duct 3 x 4 Solid Wall Duct 3 x 5 Solid Wall Duct	3.25 x 1.24 3.25 x 2.19 3.25 x 3.14 3.25 x 4.46 3.25 x 5.15	82.6 x 31.5 82.6 x 55.6 82.6 x 79.8 82.6 x 113.3 82.6 x 130.8	TY3CP[_]6	120 60 60 60 60	120	6
TY4X15SP[_]6 TY4X2SP[_]6 TY4X3SP[_]6 TY4X4SP[_]6 TY4X5SP[_]6	4 x 1.5 Solid Wall Duct 4 x 2 Solid Wall Duct 4 x 3 Solid Wall Duct 4 x 4 Solid Wall Duct 4 x 5 Solid Wall Duct	4.25 x 1.70 4.25 x 2.19 4.25 x 3.14 4.25 x 4.46 4.25 x 5.15	108.0 x 43.2 108.0 x 55.6 108.0 x 79.8 108.0 x 113.3 108.0 x 130.8	TY4CP[_]6	60 60 60 30 30	120	6
TY6X4SP[_]6	6 x 4 Solid Wall Duct	6.25 x 4.46	158.8 x 113.3	TY6CP[_]6	30	60	6

Standard lengths are 6 feet.

Catalog Number must be completed by adding suffix G for Gray, W for White, I for Intrinsic Blue, B for Black.

Example: TY75X1SPG6 is a .75" x 1" solid wall gray duct.

To order duct without mounting holes, add suffix NM to catalog number.

Example: TY75X1SPG6NM is a .75" x 1" solid wall gray duct with no mounting holes.

To order Adhesive-Backed Duct, add suffix A to Catalog Number.

Example: TY75X1SPG6A is a .75" x 1" solid wall gray duct with adhesive backing. Shelf life for adhesive is 1 year.

PVC vinyl duct is UL® Recognized N, CSA Certified and CE Compliant.



Properties of Materials Used in Wiring Duct

Property	Units	ASTM Test	PVC	Halogen Free
Specific Gravity		D792	1.43	1.10
IZOD	ftlb./in.	D256	2	5.0
Flexural Strength	psi	D790	10,900	12,800
Flexural Modulus	psi	D790	382,000	360,000
Tensile Strength	psi	D638	5,500	7,800
Compressive Strength	psi	D695	8,600	16,000
Water Absorption	24 hrs%	D570	0.10	0.07
Hardness	Rockwell Duro D	D785 D676	R-111 78	R-115
Dielectric Strength		D149		
60Hz, 25° C,	vpm			400
Dielectric Constant 60Hz, Dry 1MHz, Dry		D150	1.9	2.65 2.64
Volume Resistivity	ohm-cm	D257		1017
Heat Deflecting (° F@ 264 psi)	°F	D648	158	212
Flammability			94 V-O	94 V-1

The above information is believed reliable. The user should, however, check the applicable specifications to verify values.

Rigid Polyvinyl Chloride (PVC)

- General-purpose material for indoor applications
- UL flammability rating of V-0
- UL94 recognized for use in temperatures up to 50° C (122° F)
- · Economical wiring duct material

Halogen Free

- For use in halogen-free or high-temperature applications
- UL flammability rating of V-1
- UL94 recognized for use in temperatures up to 95° C (203° F)
- 20% lighter than PVC